

A world of opportunities

Annual General Meeting

19 June 2014



PROFILE

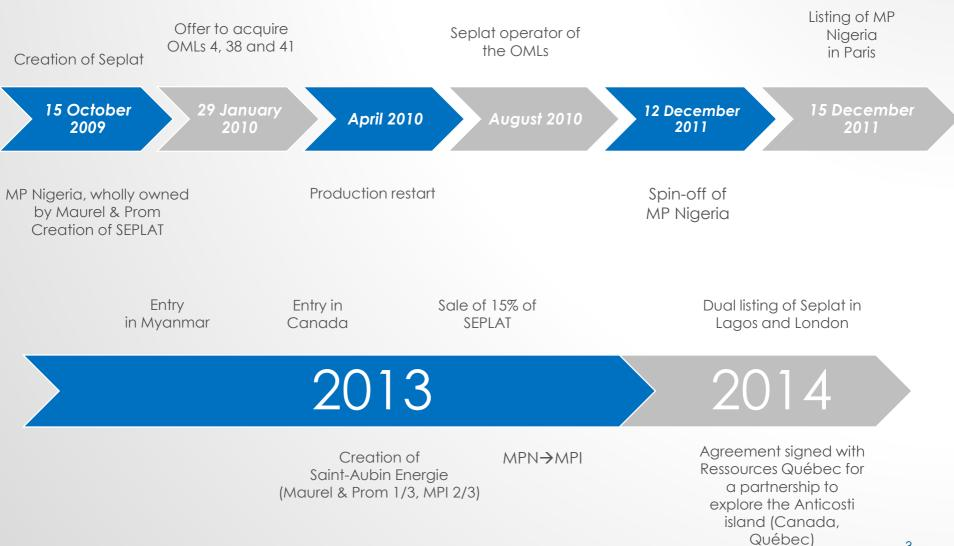
• STORY

LOCAL PRESENCE

ORGANIZATION



STORY





LOCAL PRESENCE





ORGANIZATION

MPI as of 19 June 2014							
40%	21.76%		66.7%				
CARDINAL (drilling)	SEPLAT		Saint-Aubin Energie				
		NEWTON	MP EAST ASIA	Saint-Aubin E&P (Québec)	MP QUEBEC	MP WEST (CANADA
	45%	40%	40%	21.7%	50%	25%	20%
	OML 4,38 and 41	OML 56 (Igbuku & Umuseti)	Bloc M2	lle Anticosti	13 licenses Gaspésie	12 licenses Alberta	Deep Well Oil & Gas
Nigeria		Myanmar	Canada				



RESULTS

- KEY FIGURES
- NET INCOME

- CASH
- DIVIDEND




Key Figures

In M€	31/12/2013	31/12/2012	31/12/2011
Operating income	29	(2)	(2)
Financial income	4	5	10
Equity-accounted 165 companies		48	12
Net income	196	51	18
Cash at 31/12/2013	226	106	178
Debt	-	-	-
	Dividend :	0,24€ per share	
	Record date : Payment date :	24 June 2014 27 June 2014	7



Total: €468m





SEPLAT

• ASSETS

• OBJECTIVES

• STRATEGY

NIGERIA: SEPLAT

SEPLAT

SEPLAT today

Significant reserves (P1+P2 SEPLAT share) Oil: 111 million barrels Gas: 663 bcf

Additional resources (C1+C2 SEPLAT share)

Oil: 61 millions de barrels Gas: 105 bcf

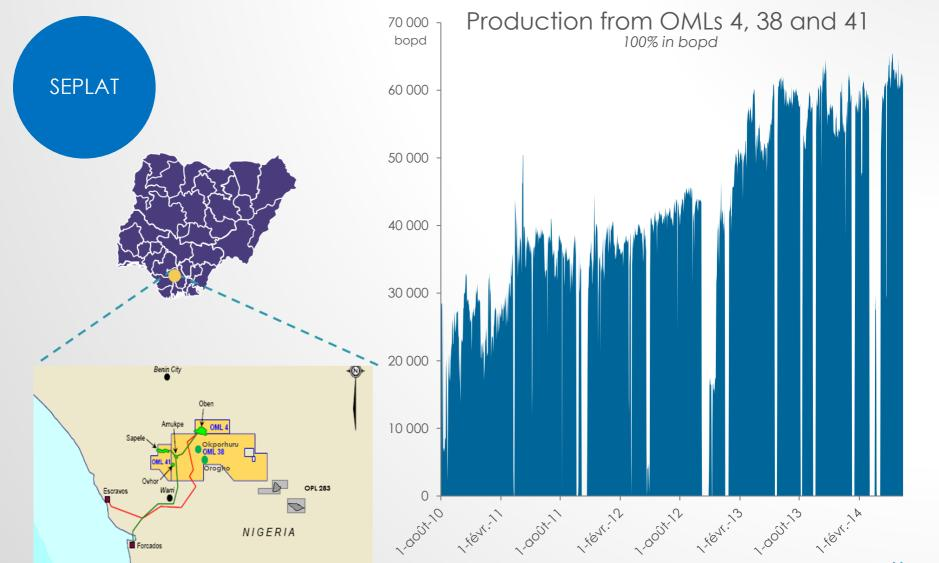
Continuing increase production (OML 4, 38 and 41, at 100%) Oil

Average production in 2013:	51,400 bopd
Oil production at end-2013:	61,700 bopd
Gas	
Average production in 2013:	99 mmscfpd

Financial strength

SEPLAT sales:	US\$ 880 million
Operating income:	US\$ 479 million
Net result:	US\$ 550 million
Casf flow:	US\$ 402 million
2013 capex:	US\$ 230 million

SEPLAT: production





SEPLAT in 2014

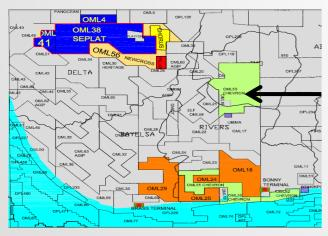


Oil production target: Gas production target:

73 000 bopd by year end 250-300 mmscfpd by year end

Seplat's new pipeline to the Warri refinery completed, creating an alternative liquids export route

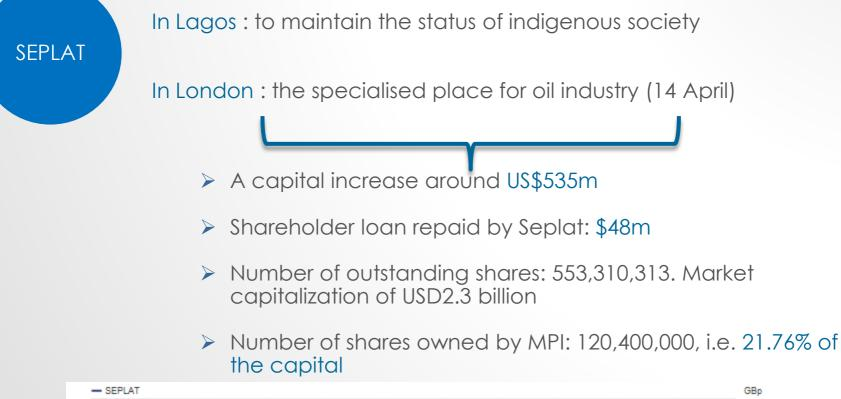
Externat growth strategy:



- ✓ Acquisition in June 13 of a 40% participating interest in the Umuseti/Igbuku fields (located in OPL 283)
- \checkmark Acquisition of the OML 53 to be completed
- ✓ New bidding process from the « MAJORS »
- Currently working on a number of other acquisition targets

Gas potential Objectives: to reach a production capacity of 300 mmscfpd in 2015

SEPLAT: success of the dual listing







• ASSETS

SAINT-AUBIN ENERGIE

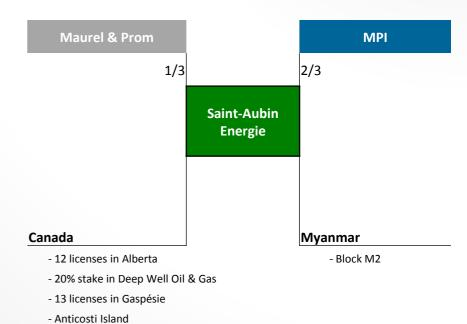
• OBJECTIVES

• STRATEGY

SAINT-AUBIN ENERGIE

Saint-Aubin Energie

- To allow MPI and M&P to have access to new opportunities
- > For MPI, to have access to:
 - M&P track record
 - M&P technical teams
- For Maurel & Prom to have access to:
 - A leverage thanks to MPI strong cash position





CANADA

Alberta

ALBERTA

Acquisition of 20% stake in Deep Well Oil & Gas, a company listed in Toronto

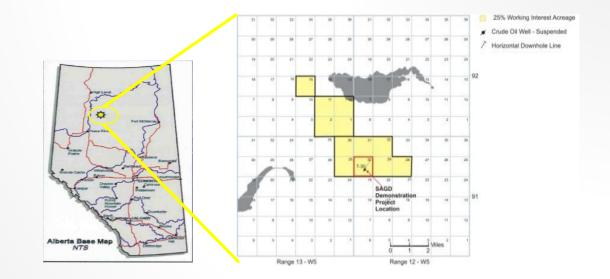
Farm-in for 50% of the shares held by Deep Well Oil & Gas in 12 blocks of the Peace River Oil Sands in Alberta

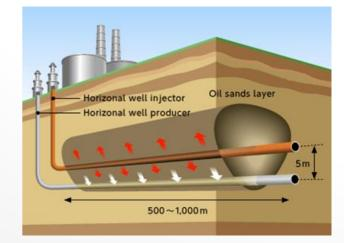
(25% working interest for Saint-Aubin Energie)

Option on 56 blocks where Deep Well Oil & Gas is the operator

Pilot project operated by Andora: first production possible in August 2014

Estimated resources : 50 mmboe









GASPESIE

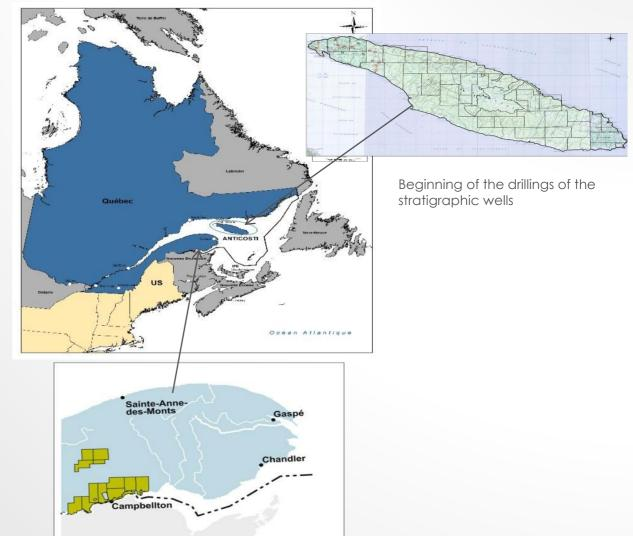
Saint-Aubin Energie's farm-in in 13 researsh licenses in Gaspé Peninsula

Area: 1,892 km2

Objectives: unconventional reservoirs and conventional oil deposits

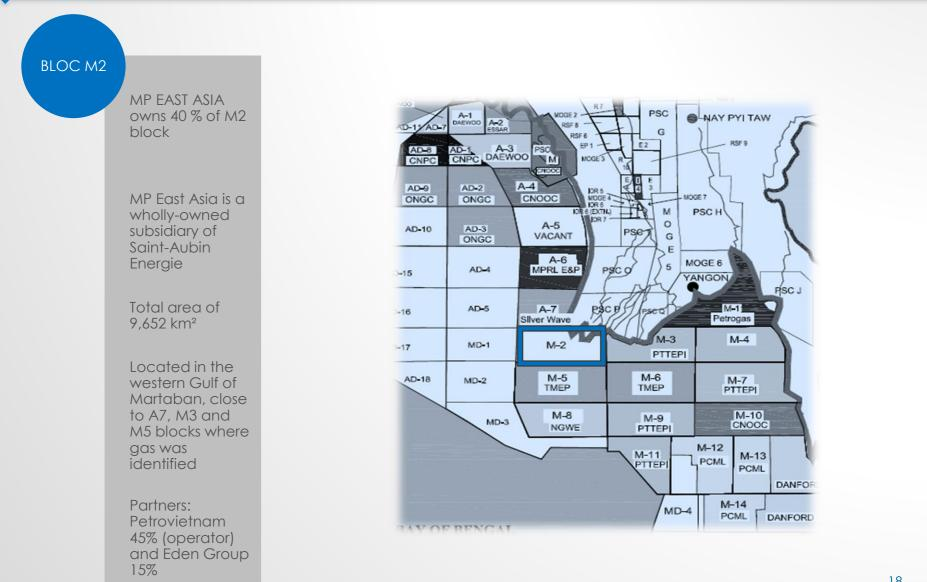
Strategic partnership with Ressources Québec on Anticosti Island (SAE 21.07%)

Pétrolia is the operator



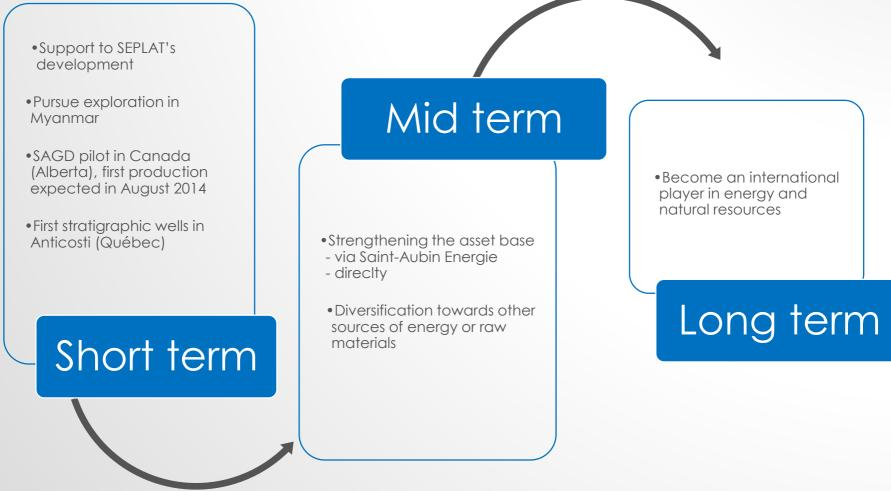


MYANMAR





STRATEGY





STOCK PRICE

STOCK

CONTACT



STOCK PRICE

Code ISIN : FR0011120914 - MPI NYSE EURONEXT PARIS



Number of shares: 115 336 534

Treasury shares: 4 348 542

Outstanding shares: 110 987 992

CAC All Share – CAC PME PEA PME



CONTACT

51 rue d'Anjou 75008 Paris FRANCE

+33 (0)1 53 83 55 44

www.mpienergy.com

ir@mpienergy.com

